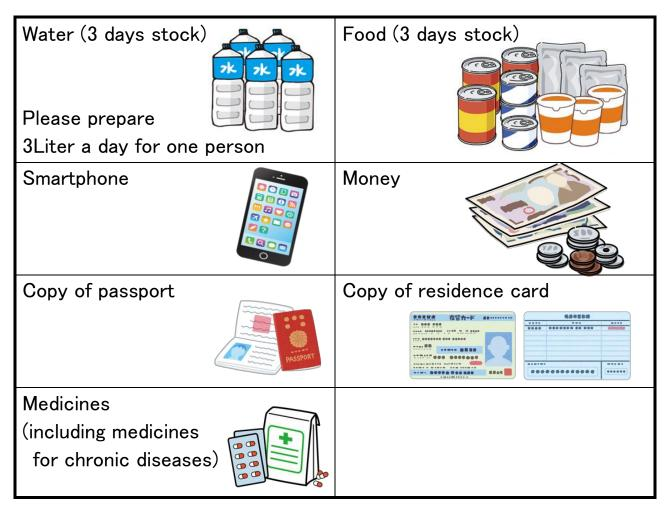
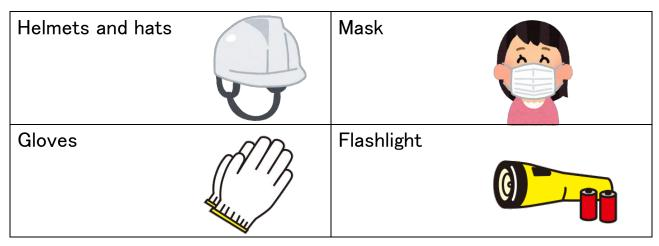
# To know more about the contents of an emergency kit

Please run away with the items in the picture below. Place it where you can find it immediately.

#### Things necessary



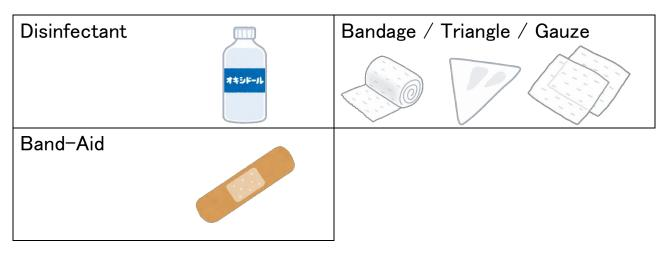
### What to protect your body and what you need to escape



#### What you need when you eat

Wet tissue	Paper plates	
Paper cups	Food wrap Use it over A plate	

### What you need when you get injured



#### <u>Clothes</u>

Clothes, underwear	Towels (large and small)
Rain gear (rain cloak)	

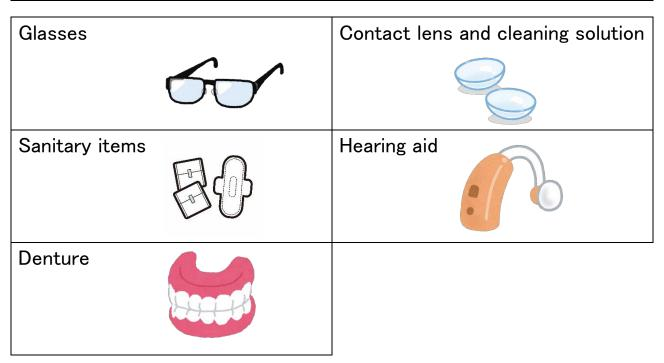
## Useful things to have

Mobile battery	Portable toilet, toilet paper	
Garbage bag		

## When you have baby

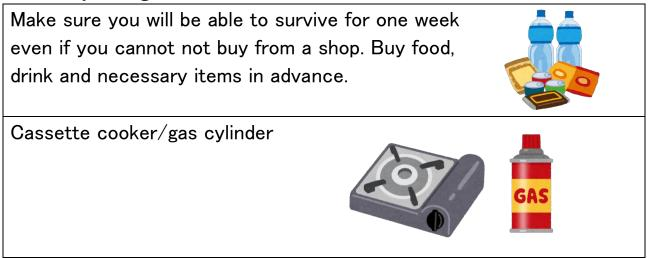
Powdered milk and baby bottle	Baby food
Paper diapers	Towel wipe
Baby clothes	Gauze
Maternal and child health handbook ( A notebook that records the health of mother and children	

#### Other



#### To live in your own home after the earthquake

If you can return to your home after an earthquake or tsunami, then please do so. Although, you might not get supplies such as water, electricity, and gas.



Most of the items in above pictures can be purchased at home centers.